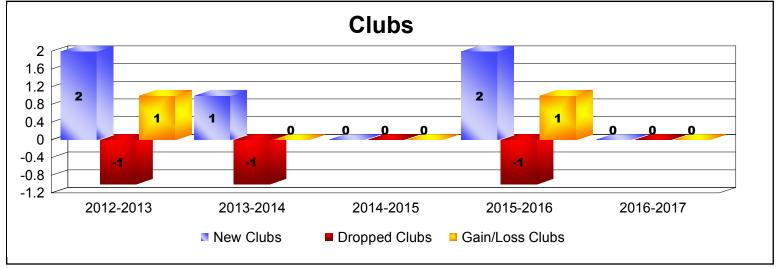
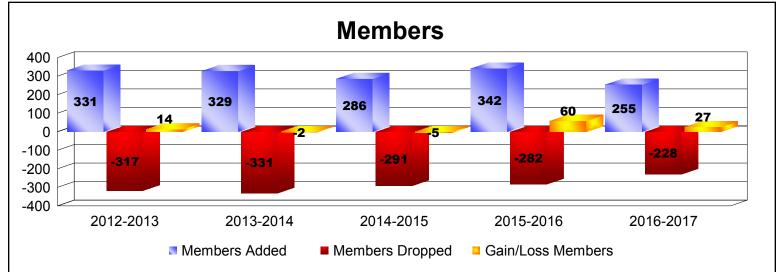
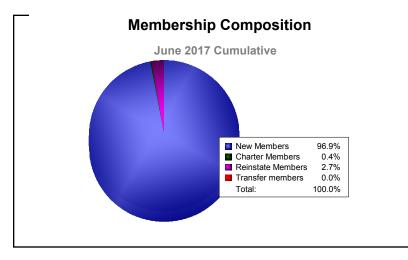
District 354 G

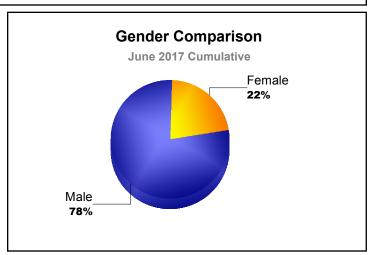
As of June 2017 Cumulative

Year	New Clubs	Dropped Clubs	Gain/ Loss Clubs	New Members	Charter Members	Reinstate Members	Transfer Members	Total Member Added	Total Members Dropped	Gain/ Loss Members
2012-2013	2	-1	1	247	76	6	2	331	-317	14
2013-2014	1	-1	0	290	33	5	1	329	-331	-2
2014-2015	0	0	0	276	1	7	2	286	-291	-5
2015-2016	2	-1	1	272	65	5	0	342	-282	60
2016-2017	0	0	0	247	1	7	0	255	-228	27
Average	1	-1	0	266	35	6	1	309	-290	19









MBR0065 Page 1 of 1 7/21/2017 12:50:42PM